UNDER GRADUATE 2016-17

- ❖ A feedback was taken by the IQAC from the outgoing under graduate students about different aspects of the course, and the infrastructure available in college. 331 outgoing undergraduate students were involve in giving feedback for the institution. Presented here are some findings of the feedback taken.
- ❖ The responses have been recorded as Excellent, Good, Satisfactory and Not Satisfactory.

Parameters of the student feedback Form:

The student feedback has the following parameters

- * Relevance of syllabus under choice based credit system
- Teachers Teaching methods
- Services rendered by nonteaching staffs
- ❖ Extension program (STAND)
- Infrastructure facilities on the campus
- Extra-curricular activities
- Co-curricular activities **❖** Overall experience

(In Percentage

			`	
Parameters	Excellent	Good	Satisfactory	Not satisfactory
I. RELEVANCE OF SYLLABUS UNDER CHOICE BASED CREDIT SYS	STEM			
1. English	35.3	41.4	18.7	4.5
2. Language – Tamil	37.2	44.7	14.8	3.3
3. Core Subjects	40.5	40.2	14.2	5.1

3. Core Subjects	40.5	40.2	14.2	5.1
4. Core Allied Subjects	35	43.5	18.7	2.7

4. Core Allied Subjects	35	43.5	18.7	2.7
5. Project / Elective	33.2	41.4	19.3	6

4. Core Allied Subjects	35	43.5	18.7	2.7
5. Project / Elective	33.2	41.4	19.3	6
6. Non major Elective (NME)	35	40.8	20.2	3.9
7. Environmental Studies	24.8	38.7	27.5	9.1
8. Skill Based Electives (SBE)	30.2	46.8	19.3	3.6
9. Value Education / Life Skills	36.6	44.7	15.4	3.3

	00:1		15:0	•
5. Non major Elective (NME)	35	40.8	20.2	3.9
7. Environmental Studies	24.8	38.7	27.5	9.1

	- ::•	0017	î	5.1
8. Skill Based Electives (SBE)	30.2	46.8	19.3	3.6
O Malua Education / Life Chille	26.6	447	15.4	2.2

9. Value Education / Life Skills	36.6	44.7	15.4	3.3
10 Extension Activities	32.6	40.5	10.0	6.0

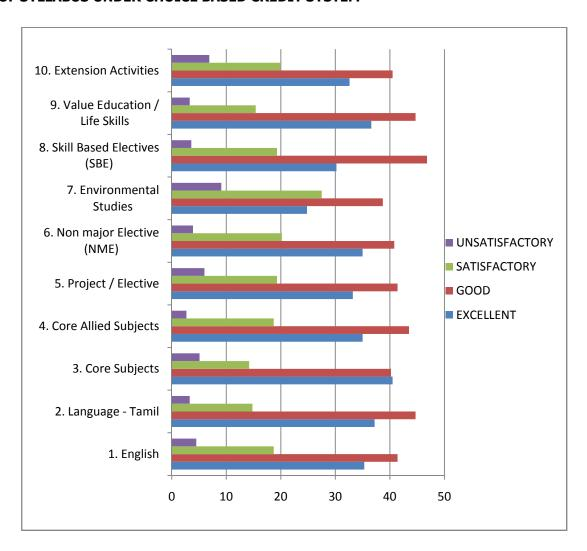
10. Extension Activities	32.6	40.5	19.9	6.9
<u>-</u>				-

10. Extension activities	32.0	40.5	19.9	0.9
II. TEACHERS				

1. Quality of teaching	40.5	44.4	10.9	4.2
2. Teaching methodology in general	29.3	47.7	19.3	3.6
3. Treatment by teachers of other department	28.4	46.8	19.3	5.4
4. Level of help received from department association	36.6	38.4	19.3	5.7
5. Communicative ability of the Teachers	43.5	37.8	14.8	3.9
III. TEACHING METHODS				
1. Quality of questions in the CIA Test	29.3	50.5	16	4.2
2. Answer Papers are valued correctly / objectively	52.9	31.7	11.2	4.2
3. Semester Question paper covering the entire portion Unit wise	43.5	37.2	13.3	6
4. Quality of the Semester Question paper	26.6	43.8	23	6.6
5. Valuation of the Semester Examination paper	28.1	42	23.3	6.6
IV. SERVICES RENDERED BY NON-TEACHING STAFF				
Usefulness of non-teaching staff	30.5	38.7	26.3	4.5
2. Attitude of non-teaching staff towards students	27.8	43.5	24.2	4.5
3. Acceptance level at the counter by non-teaching staff?.	27.8	45.9	20.5	5.7
V. EXTENSION PROGRAMME (STAND)				
Usefulness of extension programme	37.2	38.1	20.8	3.9
2. Attitude of the extension staff towards students	33.8	40.2	19.9	6
VI. INFRASTRUCTURE FACILITIES ON THE CAMPUS				
Laboratory facilities made available	38.1	38.7	19	4.2
2. Library facilities made available	46.5	36.9	12.4	4.2
3. Canteen facilities made available	20.8	27.8	23.9	27.5
4. Classroom made available	36.6	38.4	19.3	5.7
5. Internet facilities made available	47.4	34.7	11.5	6.3
6. Maintenance of the campus, classroom etc.,	42.9	35.6	16.6	4.8
7. Availability and maintenance of the TOILETS in the campus	20.8	37.2	23	19
VII. EXTRA CURRICULAR ACTIVITIES				
Sports facilities made available	24.5	45.3	22.4	7.9
2. Accessibility of Sports facilities	25.4	43.8	23.3	7.6
3. Functioning of NCC, NSS, AICUF, Fine Arts, Vincent de Paul Society, YRC/RRC,Consumer Forum, Democracy Forum,Women's Forum,Enviro Club	37.8	39.9	16.6	5.7

VIII. CO-CURRICULAR ACTIVITIES				
Department debates/talks/seminars/discussions, etc.,	37.8	41.7	15.4	5.1
2. Functioning of department association	42	38.4	12.4	7.3
3. Conduct of department festival	41.4	36	13.6	9.1
4. About Student Service Centre	34.4	38.7	18.1	8.8
IX. OVERALL EXPERIENCE AT ST. XAVIER'S COLLEGE				
Overall Experience	62.2	32	2.7	3

I. RELEVANCE OF SYLLABUS UNDER CHOICE BASED CREDIT SYSTEM

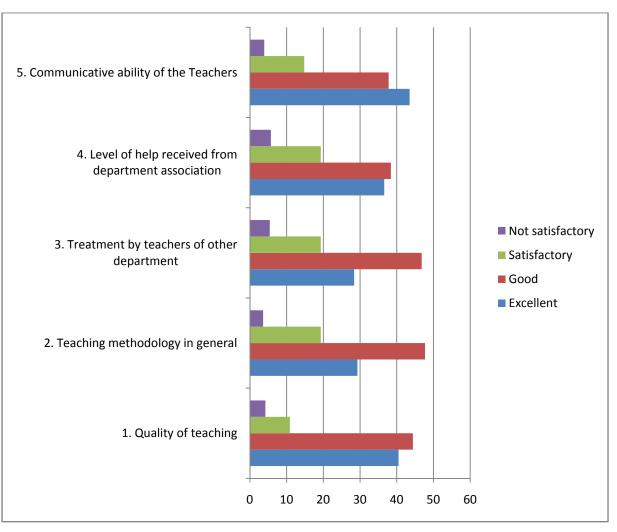


From the above analysis, it is observed that 40.5% of the students feel excellent for the core subjects for the parameter "The relevance of syllabus under choice based credit system". 46.8% of the students have expresse

that the syllabus of Skill Based Elective (SBE) has good updated information. It is found that 20.2% of th students are satisfied for the Non Major Elective (NME).

II. TEACHERS:

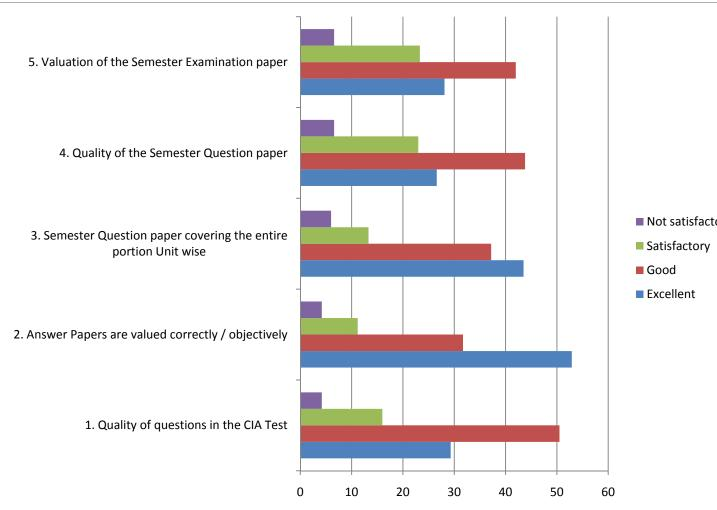
(In Percentage



From the above graph, it is understandable that majority of the students expressed that the quality of the teaching and teaching methodology is good. 43.5% of the students felt excellent and appreciated the communicative ability of the faculty. 5.7% students were unsatisfied for the level of help received from department association.

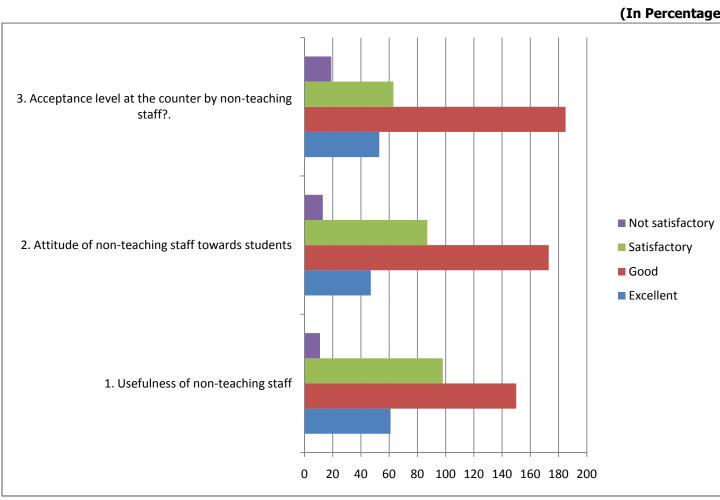
III. TEACHING METHODS:





From the above analysis, it is observed 52.9% of the students felt excellent for the parameter "Valuation of the answer papers are correctly and objectively". 50.5% of the students felt good for the parameter "Quality of Questions in the CIA Test". 43.8% of the students were satisfied for the quality of the semester question paper.

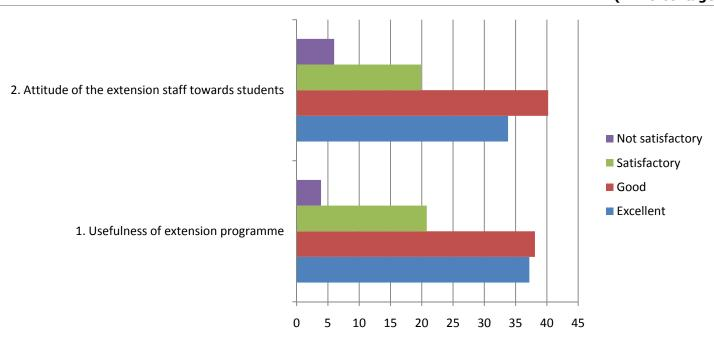
IV. SERVICES RENDERED BY NON-TEACHING STAFF:



From the above graph, it has been observed that 18.3% students were satisfied about the usefulness of non-teaching staff. Also 15.3% students were satisfied for the attitude of non-teaching staff. The above analysis shows that 4.5% students felt unsatisfied for attitude of non-teaching staff towards students.

V. EXTENSION PROGRAMME (STAND):

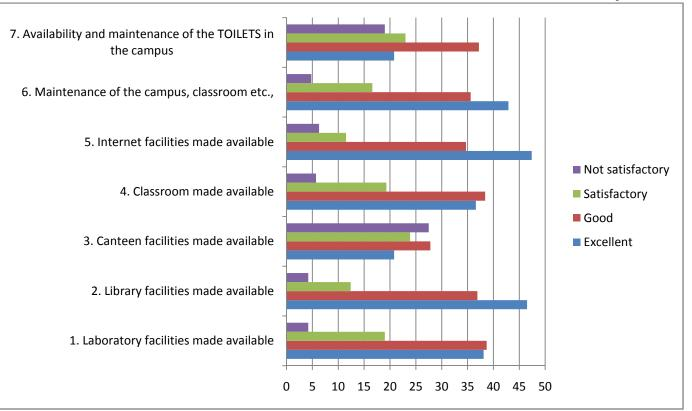
(In Percentage



Every year our institution is organizing the STAND extension programme for the second year undergraduat students. From the above analysis, it is observed that 37.2% students felt excellent for the usefulness of this extension programme. Also 40.2% students were satisfied for the guidance and encouraging attitude of the faculty towards the students during this extension activity.

VI. INFRASTRUCTURE FACILITIES ON THE CAMPUS:

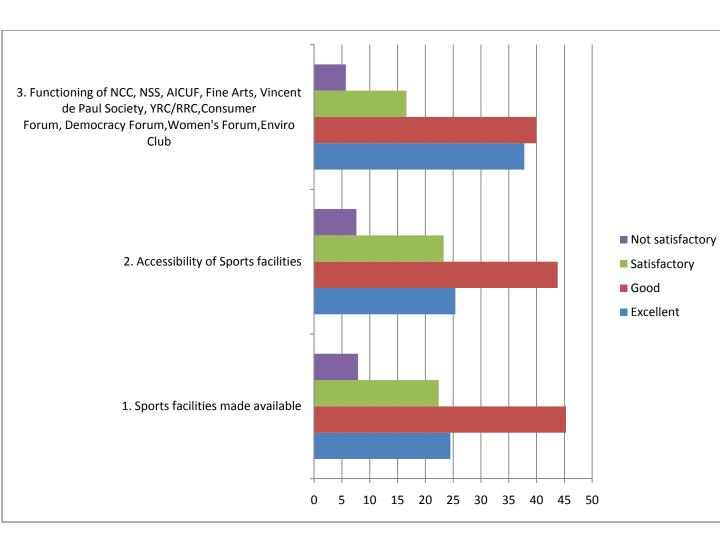




From the above analysis, it must be noted that 27.5% students were unsatisfied for the canteen facilities provide by our institution. It is also observed that 27.8% students were satisfied with the availability of the cantee facilities in our institution. 38.7% students were satisfied for the availability of library facilities. 37.2% student were satisfied with the availability and maintenance of the toilets in the campus.

VII. EXTRA CURRICULAR ACTIVITIES:

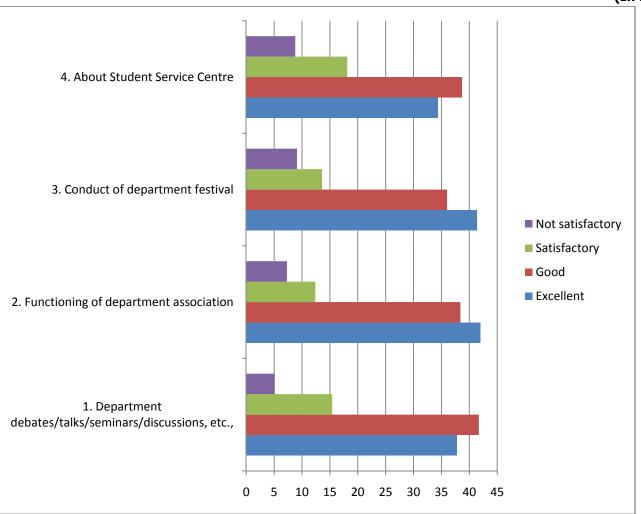
(In Percentage



From the above analysis about the extra-curricular activities, majority of the students were satisfied about th functioning of NCC, NSS, AICUF, Fine arts and other extra-curricular activities. 7.6% students were unsatisfie about the accessibility of the sports facilities.

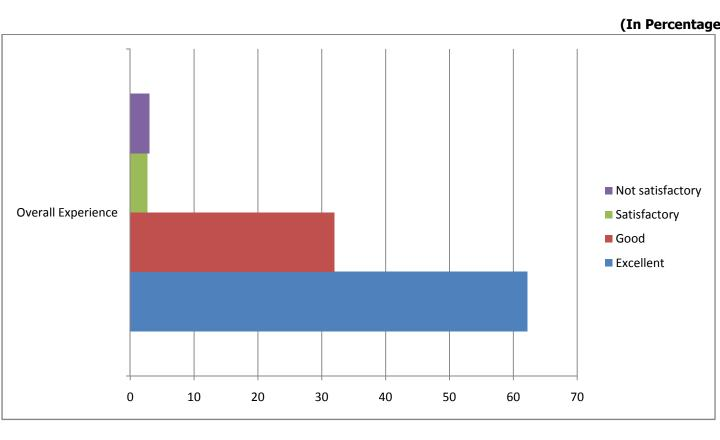
VIII. CO-CURRICULAR ACTIVITIES:





From the above analysis about the co-curricular activities, 41.7% expressed satisfaction about the department debates, talks and seminar discussions arranged by various departments. Also 38.7% students were satisfie about the student service centre which provide stationary and other necessities.

IX. OVERALL EXPERIENCE AT ST. XAVIER'S COLLEGE:



The above graph shows the overall experience of the undergraduate students. Most of the students wer expressed their overall experience about our institution as excellent and good.

Action taken report

Recommendations:

- 1. The faculty members are encouraged to participate in various courses such as refresher course, seminars, staff orientation programme conducted by other institutions to enhance their understanding on subjects.
- 2. Suggestions are given to improve infrastructure facilities especially the canteen facilities and laboratories.

Action Taken:

1. The faculty members participation in various courses such as refresher course, seminars, staff orientation programme conducted by other institutions to enhance their understanding on subjects increased.

(Dr. A. LOURDUSAMY) Coordinator of IQAC PRINCIPAL ST. XAVIER'S COLLEGE (Autonomous) PALAYAMKOTTAI - 627 002.